

## Fiber to the Premise

Monthly Dashboard: October 2023

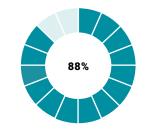


Boring

## **TAKE RATE**

## **ACTIVE SERVICE AREA**





## RESIDENTIAL

### **Project Milestones**

0-32%: Planned Ramp-Up During Construction 42%: Expected Take Rate After Full Buildout

32%: Business Plan Break Even After Full Buildout 42-53%: Projections Exceeded

Notes: Take Rate: Take rate is the percentage of total potential residential customers in active areas that subscribe for service Learn more at <a href="https://www.LovelandPulse.com/TakeRate">www.LovelandPulse.com/TakeRate</a>
Active Service Area: Percentage of residents and businesses that are currently serviceable by Pulse.

## FIBER TO THE PREMISE HEALTH GAUGE





## **SCHEDULE**

## **BUDGET**

Schedule: One hundred and forty-six weather days since November 2019 have impacted production rates but remain within seasonal expectations.

Budget: Costs to date higher than anticipated as final design quantities were finalized, but are expected to

stay within current budget.

## **TYPICAL SERVICE AREA SCHEDULE**

 When network construction begins in a neighborhood, we typically begin providing service within six to nine months.

## MILESTONES COMPLETED SINCE LAST REPORT

- Number of completed areas with boring complete: 193
- Number of areas with fiber installation complete: 182
- 3CMA Savvy awarded to Pulse for its Construction-to-Service **Activation Communications** and Marketing Plan

## **PULSE NETWORK CONSTRUCTION MAP**

 Present-day snapshot of Pulse network construction and service availability www.LovelandPulse.com/Map

### **MILESTONES IN PROGRESS**

 Inter-governmental agreement with Larimer County for additional under-served and middle-mile areas

## **MILESTONES NEXT STEPS**

 Completion of Loveland Pulse construction within city limits (Phase 1)

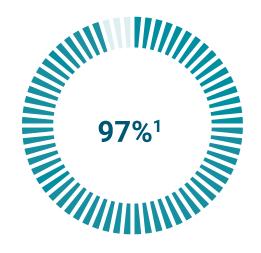
**LOST TIME SAFETY INCIDENTS TO DATE: 1** 







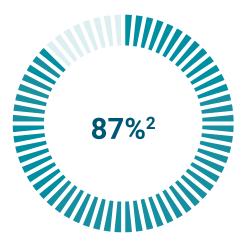




## Network Construction Progress

**Total Bore Length:** 2,265,600'3

Completed Bore Length: 2,263,596'



# Total Construction Budget

**Budget:** \$90,941,664<sup>4</sup>

Expenditure to Date: \$79,322,143

\*Reported from: November 25, 2019 – October 31, 2023

<sup>1</sup>Construction progress includes active network, and Hut installation in addition to overall bored length

<sup>2</sup> Invoicing follows completed work

<sup>3</sup>Total boring updated based on expected final quantities

<sup>4</sup> Budget total updated/corrected







Fiber Inspection

**Cable Inspection** 

**Installed Vault** 







